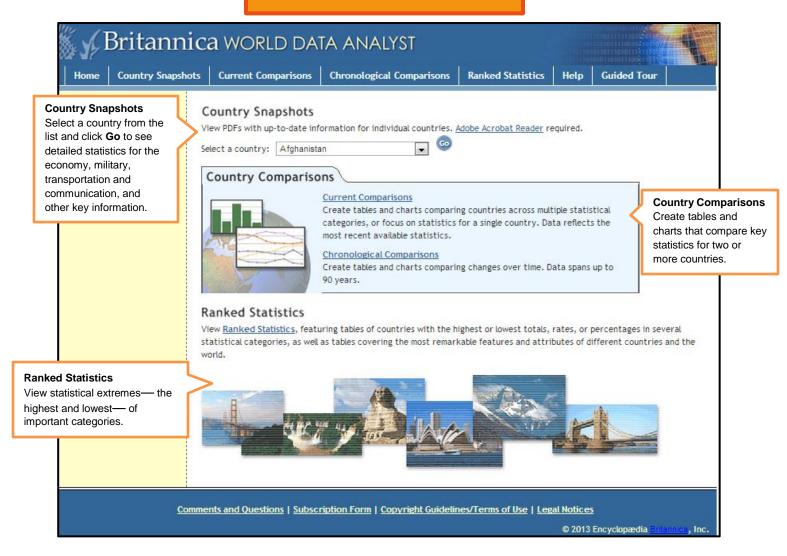


Welcome to World Data Analyst from Britannica. www.world.eb.com

World Data Analyst offers quick and easy comparisons of the countries of the world.

Home Page



Country Snapshots



World Data

Afghanistan

Official name: Islamic Republic of

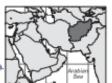
Official nume: Islamic Republic of Adghanistan (Jomharl-ye Eslämi-ye Adghanistan (Jomharl-ye Eslämi-ye Adghanistan [Dani]); Da Adghanistan Eslami Jamhuriyat (Pashto).

Form of government: Islamic republic with two lepislative bodies (House of Elders [102]); House of the People [240]). Head of state and government: President. Capital: Kabul.

Official languages: Dani; Pashtot.

Official areligious: Islami; Pashtot.

Monetary a		
valuation	(Sept. 3, 2)	012)
1 U.S.\$ =	Af 48,33; 1	1.f = Af 76.77.



Population					
Province	(000)	Province	(1900)	Province	(900)
Badakhahila	874.8	Javajiin	494.2	Orkegán	200.6
Riddohile.	456.4	Kilbel (Kabul)	3,691.4	Paktik	507.8
Baghlin	833.3	Kandahiir	1,103.4	Paktikä	400.5
Balkh	1,194.0	Klipini	406.2	Panjahir ⁴	141.4
Bámilio	411.7	Khowst	528.9	Parvie	610.3
Disylund?	424.1	Konar	414.7	Samangin	356.3
Facility	466.3	Konduz	917.9	Sar-e Pol	514.1
Flirylib	915.8	Laghmin	410.3	Takhilir	901.9
Gharni	1,130.1	Lowgar	360.9	Viaedak	549.2
Ghown	695.7	Nangathär	1,383.9	Zibai	279.0
Helmand	850.2	Nimelia	151.1	TOTAL	24,485.6
Market	4.710.4	bi-Connet fire	496.9		

Demography 153 072 sq mi, 652,864 sq km. Population (2012): 26,881,0008.

Population (2012): 26;831,0009.

Density (2012): persons per sq mi 10.6.6, persons per sq km 41.2.

Urban-rund (2011): urban 23.3%; rural 76.5%.

Sex distribution (2010-11): male 51.15%; fernale 48.85%.

Age breakdown (2010): umder 15, 44.2%; 15–29, 27.9%; 30–44, 15.4%; 45–59,

8.4%; 69-74, 3.5%; 75–84, 0.5%; 85 and over, 0.1%.

Population projection: (2010) 32.281,000; (2000) 40,353,000.

Eibnofuguatic composition (2004): Pashtun c. 42%; Tajik c. 27%; Hazāra c.

9%; Uzbek c. 9%; Charlar Aimak c. 44%; Turkmen c. 3%; other c. 6%.

Religious offiliation (2009): Sauni Muslim c. 80%; Sh1' Muslim c. 19%.

Major citize (2009): Kabu (2011) 3,397,000; Herzi 895,400; Kandahr (Qandahir) 363,100; Mazie-c Sharif 333,800; Jalsibbad 188,300; Konduz 129,500.

total pare post 2000 population (2010): 39.8 (world avg. 19.2).
Death rate per 1,000 population (2010): 19.6 (world avg. 82).
Total fertility rate (avg. birth per childrening woman; 2010):
Life exposione: at birth (2010): male 47.7 years; ternale 50.2 yy

National economy

Magy (2007) S. Revenue: Al 156,626,000,000 (grants 48,6%, domestic tax revenue 44.1%, domestic nonlax revenue 7.3%). Expenditure: Al 231,750,000,000 (capital expenditure: 48.3%, current expenditure 51.7%). Proceedings of the control of the con

Structure of gross domestic product and labour force								
	2010-	-11	200	2002-03				
	Ar 1000,000	% of total value	labour force*	% of labour force*				
Agriculture	207,301 4,473	27.8	5,181,400	69.6				
Manufacturing Public utilities	90,943	12:2 0.1	362,200	4.9				
Transp. and commun.	145,913	19.5	169,580	2.3				
Construction Trade, hotels, restaurants	\$7,552 \$8,679	7.7	509,600	12				
Finance, real estate Pub. administration Services	16,359 84,473 53,336	11.3 7.0	1,126,000	15.1				
Other 101AL	27,300* 746,859	100.0	7,447,300	100.0				

Production (metric tons except as noted). Agriculture, forestry, fishing (2010–11): wheat 4,521,000, grapes 611,320, rice 481,000, barley 428,000, corn (maize) 285,000, potatoes 246,000, almonds 56,000, apricots (2009) 46,995, berries (2009–10) 32,300, opinim poppy (2009) 6,900%. livestock (number of live animals) 13,286,000 sheep, 6,789,000 goats, 191,000 camels; roundwood (2010) 3,3257,590 cu m, of which fuelwood 48%; fisheries production (2010) 1,000 (from aquaculture, none). Mining and quarrying (2010) salt (rock) 188,100; marble 28,900; chromite 6,000; lapis lazulic. 9,000 kg, Manufacturing (value added in Af V000,000; 2005–66): food 48,575; chemicals 1,206; cernent, bricks, and ceramics 809; textiles, wearing apparel,

and fur 560; base metals 139. Energy production (consumption): electricity (kW-hr; 2010-11) 936,100 (1,467,100,000); coal (metric toru; 2010) c. 43,000 (2008) 33,000 (conde petroleum (harrels; 2009) c. 20,000 (none); petroleum pooducts (metric toru; 2008) none (224,000); natural gas (cu m; 2009) c. 50,000,000 ([2008] 2,700,000).

50,000,000 (2008) 2,700,000). Household size 8.0; sources of income wages and salaries 49%, self-employment 47%; expenditure (2004)¹¹ food 60.6%, housing and energy 16.5%, clothing 9.1%. Population economically active (2008): total 8,728,000¹²; activity rate of total population 32.1%¹² (participation rates: ages 15-64, 60.4%¹²; female 26.5%¹²; unemployed [January 2009] c. 33%).

antinproyet panta	, 2007	41 30 34	-				
Price index (2005	= 100)						
, , , , , , , , , , , , , , , , , , , ,	2005	2006	2007	2008	2009	2010	2011
Consumer price index	100.0	107.3	1164	151.9	139.3	140.6	160.0

Land use as % of total land seea (2009): in temporary crops \$.3%, left fallow 6.6%, in permanent crops 0.2%, in pasture 46.0%, forest area 2.1%. Selected belance of payments data. Receipts from (U.S.\$000,000): tourism (1989) 1.0; foreign direct investment (2009-11 avg.) 123; official development substance (2010) 6,574. Disbursements for (CL-S.\$000,000): n.a.

Foreign trade¹³

Balance of trade (current prices)								
U.S.\$1000,000 % of total	-0,007 73,1%	2000-07 -2,308 75,7%	-2,567 73,8%	-2,475 69,4%	-0,933 78.4%	2010-11 -4,766 86.0%		

Imports (2010–11): U.S.\$5,154,000,000 (petroleum products 19.4%; food 14.0%, of which wheat 4.5%; passenger cars 14.0%; fabricated metals 11.0%). Major import sources: Urbekistan 21.1%; Chira 13.7%; Pakistan 11.6%; Japan 9.6%; Gremany 8.2%. Exports (2016–11): U.S.\$388,500,000 (dried fruits/husts 27.4%, of which raisins 13.5%, almonds 4.6%, pistachics 3.7%; high-quality carpets 18.0%; fresh fruits 7.2%; (incrite roots 5.4%). Major export destinations: Pakistan 38.9%; India 16.5%; Turkey 9.0%; Iran 8.2%; Russin 7.7%.

Transport and communications

Transport and communications

Party Reitron's (2006): vote length 6.2 mi, 10 km. Roads (2006): total length 26,190 mi, 42,150 lm (paved 29%). Vehicles (2010–11): passenger cars 69/1573; trucks and base 259,833. Air transport (2010–11): passenger-km 7,513,000,000; metric ton-km cargo 21,561,000.

	_						
Communi	ications		with				units
Medium	date	in 1000s	per 1,000 persons	Medium	date	in '000s	per 1,000 persons
Televisions Telephones	2003	312	14	PCs Dalles	2006	1.4	1.7%
Cellular Landline	2010 2011	17,558**	0.4	internet users Ersectiond	2010	1,256	40

Education and health

included attain one h.a. Literacy (2006): total population age 15 and over literate 28.1%; males 43.1%; females 12.6%.

Education (2010-11)			studenti	enrollment
	teachers.	ABJUDITES	teacher ratio	cate (%)
Primary (age 7-12)	119,858	5,279,336	44.4	
Secondary/Voc. (age 13-18)	-	2,844,157		
Tertary ⁰	3.342	95.185	28.5	3 (app. 19-23)

Health (2010): physicians 6,901 (1 per 3,577 persons); hospital beds 12,998 (1 per 1,960 persons); infant mortality rate 126.2.

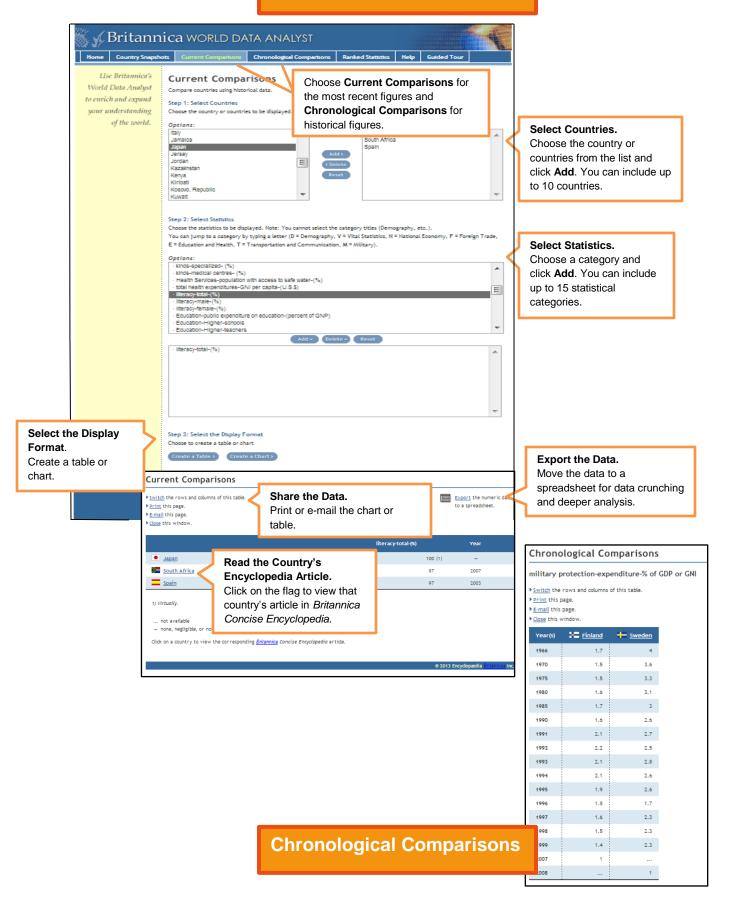
Military

Military Ious active daty personnel (November 2011): 170,700 (army 97.0%, air force 3.0%)¹⁸. Military expenditure an percentage of GDP (2008): 1.5%.¹⁸, per capi-ta expenditure c. U.S.\$79.

Priori promolegation of new constitution on Jan. 26, 2004. Thirty-four members are appointed by the prosident, while the consider are indirectly elected. These seats are reserved for Kuchia, Alghan Pashtum normads. 6% additional locally official harguages per the 2004 constitution are Urbek, Turkmen, Balochi, Kafiri (Nuristani), Pashai, and Pamiri. *Meira is osefuled proligation only and excludes relapson in Pakistan and Iran. *Created in 2004 from part of Oringia. *Michaeles Alghan relapson in Pakistan and Iran. *Created in 2004 from part of Oringia. *Michaeles Alghan relapson in Pakistan and Iran but includes normatic population; the first complete national causes since 1979 was conducted in Sept.—Cel. 2006. *Taxes on imports. *Magnessants 1976. of world production; in 2006, Alghanistan was also the imports. Gaptersonts 1976. of world production; in 2006, Alghanistan was also the URL Continuals. *PExports Labb; imports Call. *Haxports of Huggl opiates equaled G. URL S.S., 2000,000,000 in 2009. *Ulcrealism. *MiSharchers. 12006-10. *World provings troops (November 2011): 44-country NATO-eponsored security and development force 12,500,000 which U.S. 2000,000, U.K. 9,500. Germany 5,150, Italy 4,419, France 3,932, Poland 2,500, Carnels 520. *Phomenic budget only.

Internet resource for further information:
• Central Statistics Office http://www.cso.gov

Current Comparisons



Ranked Statistics

