





LCA Subject Development Day 2022



Session 1	Welcome and Introductions Learning outcomes An Overview of the LCA Programme and assessment			
	Tea/Coffee Break			
Session 2	Subject specific content Activity and discussion			
	Lunch			
Session 3	Evaluations Subject area: Practical strategies for teaching, learning and assessment Plenary			



By the end of this seminar participants will have:

Become familiar with the curriculum and assessment procedures in Leaving Certificate Applied.

Explored the approaches to teaching, learning and assessment in LCA.

Become familiar with your subject specific module descriptor.



PDST - Introduction

What we are

Teachers & School Leaders

Teacher Educators

Facilitators/Enablers

Purveyors of Lifelong Learning

What we are not

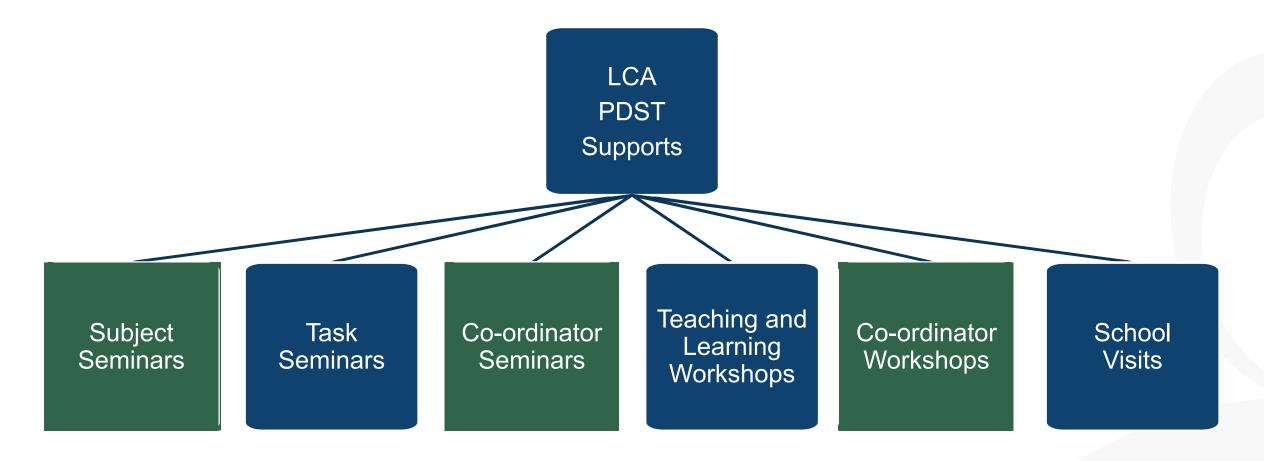
Evaluators

Policy Makers

Curriculum Developers











What do you hope to get from today's seminar?









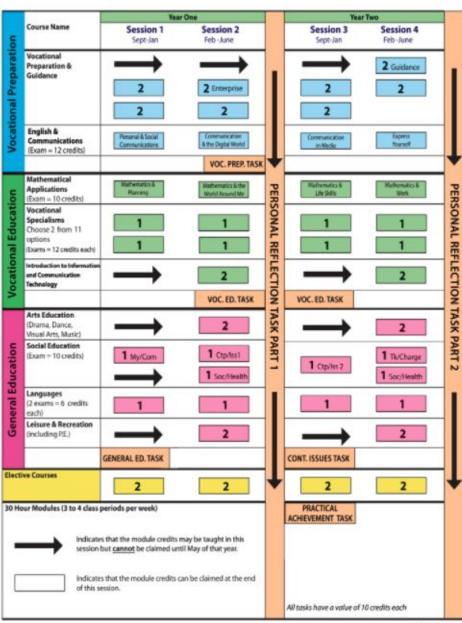




LCA Curriculum framework

LCA Curriculum Framework & Credits Allocation







Revised 01/22

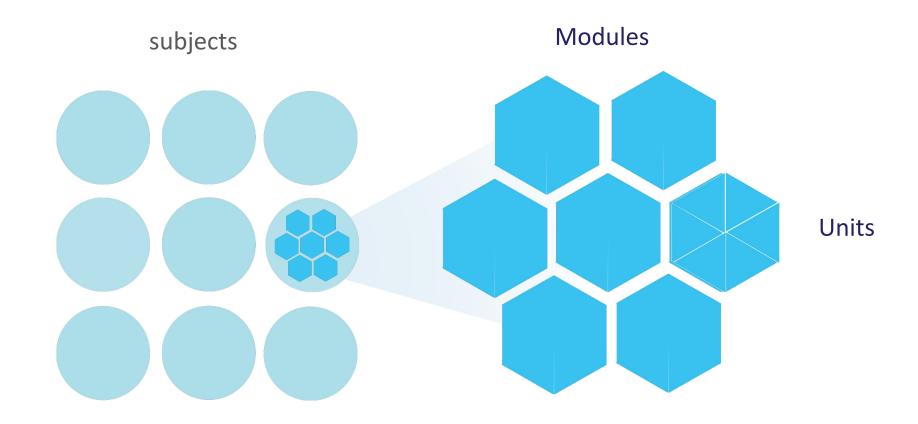


LCA Curriculum Framework

Vocational Preparation	Vocational Preparation & Guidance English & Communications
Vocational Education	 Mathematical Applications Vocational Specialisms* (Choose 2 from 11 options) Introduction to Information Communication Technology
General Education	 Arts Education (Dance, Drama, Music, Visual Arts) Social Education Languages (Gaeilge and French/Italian/German/Spanish) Leisure & Recreation (including Physical Education)
Elective courses	•Religious Education (for example) •Science (for example)



LCA Programme Structure



LCA Curriculum Framework

Please fill in:

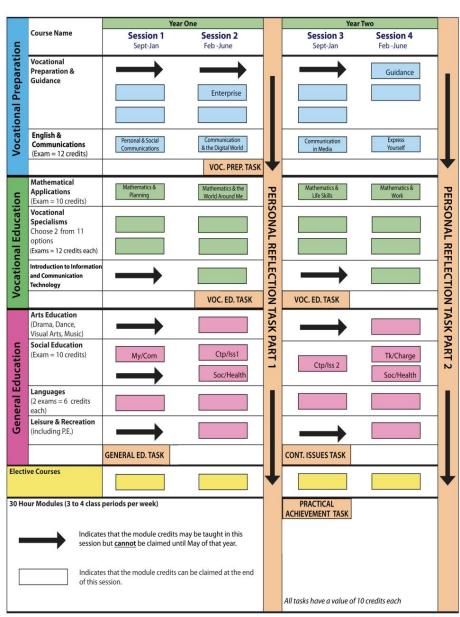
Two specialisms

Your **own subject** (if different)


Any **elective**

LCA Curriculum Framework & Credits Allocation











Revised 01/22



Layout of Module Descriptors

Transdisciplinary Links

Rationale

Number and sequence of modules

Description of Modules

General Recommendations

Modules

Purpose

Prerequisites

Aims

Units

Learning Outcomes

Teacher Guidelines

Key Assignments

https://www.curriculumonline.ie/Senior-cycle/LCA/







Visual Arts

Module 1: Individuality & Identity

Religion

Module 1: Looking in

English & Communications

Communications and the working world

Unit 2:

Oral communication and listening skills

Gaeilge

Module 1: An Ghaeilge thart timpeall orainn

Sign
Language
Module 1:
Making Contact

MFL


Module 1: Social Relationships





LCA Certification

Awarded at three levels



Students who acquire less than 120 credits or who leave the programme early will receive a 'Record of Experience'





Leaving Certificate Applied Ardteistiméireacht Fheidhmeach

		LC	A Modes o	of Assess	sment		
Satisfactory completion of modules + 90% attendance							31%
•Evidence of completion of key assignments for each module						credits	
One credit per course module in which there is a final exam							
•Two credits per	course r	module i	n which there	is NO final	exam		
7 Student tasks @ 10 credits each						70	35%
Vocational Preparation Voca			ocational Education (x2)		General Education		
Contemporary Issue		Personal I	Personal Reflection Practical Achievemen		Achievement		
Final examination	ons					68	34%
English & Communication	Vocational Specialisms (x2)		Languages (x2)	Social Education	Mathematical Applications	credits	
12 credits	12 credits each 6 credits each		10 credits	10 credits			
Total						200	100%
						credits	




LCA Modes of Assessme	ent	
Satisfactory completion of modules + 90% attendance	62	31%
Evidence of completion of key assignments for each module	credits	
One credit per course module in which there is a final exam		
Two credits per course module in which there is NO final exam		



What is a key assignment?









What is a key assignment?

Key assignments

Number of Key learning experiences Listed at the end of each module

Selected by NCCA

Verified completed by teacher



CREDIT RECORDS SHEET Class Name: Session: Course: Module Title: Module Code: Key 90% Assignments Completed Achieved Comment if credit not Surname Firstname awarded Date

Credit Records

It is essential to keep a record of attendance for EACH MODULE





		LCA Modes	of Assessmen	t	
Sa	tisfactory completion of Evidence of completic	62 credits	31%		
	One credit per course Two credits per cours				
7 5	Student tasks @ 10 cro	70 credits	35%		
	Vocational Preparation	Vocational Education (x2)	General Education	Credits	
	Contemporary Issue	Personal Reflection	Practical Achievement		





Summary of Tasks



Task	Credit	%	Completed in session	Assessed
1. General Education Originating in Arts Education, Leisure & Rec., Language or Social Education	10	5	1	Jan/Yr 1
2. Vocational Preparation Originating in either Vocational Preparation & Guidance or English & Communication	10	5	2	May/Yr 1
3. Vocational Education - 1 st specialism Originating in one Vocational Specialism	10	5	2	May/Yr 1
4. Vocational Education - 2 nd specialism Originating in the second Vocational Specialism	10	5	3	Jan/Yr 2
5. Contemporary Issues Anchored in Social Education	10	5	3	Jan/Yr 2
6. Practical Achievement Generally out of school/centre	10	5	3	Jan/Yr 2
7. Personal Reflection Statement 1 from year one will be stored and returned to SEC when statement two is complete	10	5	on-going	May/Yr 2



Leaving Certificate Applied Ardteistiméireacht Fheidhmeach

		LCA	Modes o	f Asse	ess	ment		
Satisfactory completion of modules + 90% attendance						62	31%	
Evidence of completion of 4 key assignments for each module						credits		
One credit per course module in which there is a final exam								
Two credits	Two credits per course module in which there is NO final exam							
7 Student tasks @ 10 credits each						70	35%	
Vocational Preparation	/ocational Preparation Vocational Education (x2) General Education			credits				
Contemporary Issue	ontemporary Issue Personal Reflection Practical Achievement							
Final examinatio	ns						68	34%
English & Vocational Languages (x2) Social Mathematical Education Applications				credits				
12 credits	12 cr	edits each	6 credits each	ts each 10 credits 10 credits				
Total	Total						200	100%
							credits	

Final Examinations

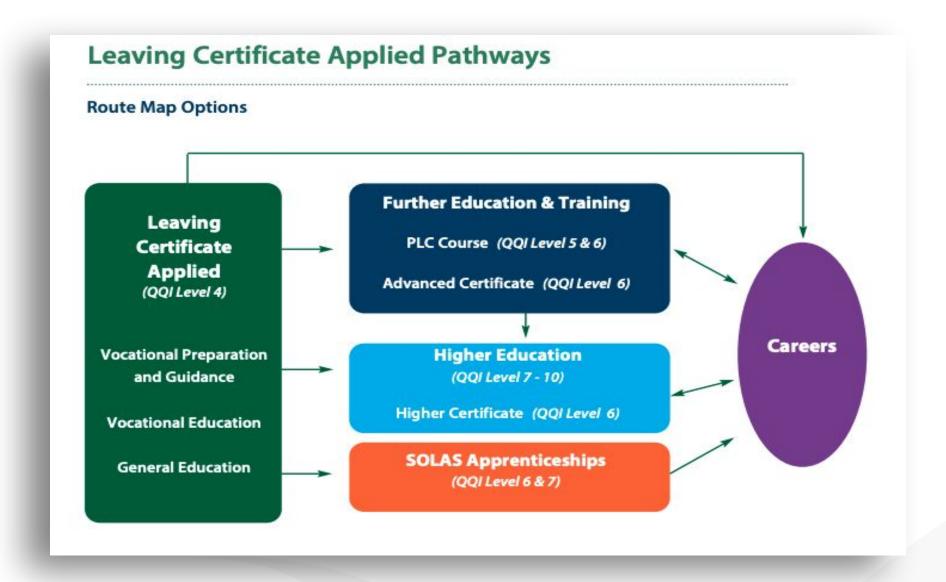


Area	Credits
English & Communication	12
Oral and written incorporating audio visual	
Vocational Specialisms (x2)	12 each
Practical and written – practical briefs issued in advance	
(see next slide for details)	
Languages (x2)	6 each
Oral and written incorporating aural	
Social Education	10
Written incorporating audio	
Mathematical Applications	10
Written – research topic (Q. 2. issued in advance)	
Total	68



The Leaving Certificate Applied Route Map









LCA Chief Examiners Report 2014

For full details go to <u>examinations.ie</u>

DES Inspectorate Report

https://www.education.ie/en/Publications/Inspection-Reports-Publications/





By the end of this seminar participants will have:

Become familiar with the curriculum and assessment procedures in Leaving Certificate Applied.

Explored the approaches to teaching, learning and assessment in LCA.

Become familiar with your subject specific module descriptor



End of Session 1









SESSION 2 11.15-1.00pm

LCA CHILDCARE/COMMUNITY CARE

SUBJECT SPECIFIC CONTENT

ACIVITY & DISCUSSION



Childcare/Community Care

Overview

"This vocational specialism facilitates the personal development of the student and the formation of good human relationships, by providing opportunities for students to gain greater knowledge, understanding and experience of different individuals in the community. It provides a preparation for parenthood and life and an introduction to further study or work in the childcare and community care area."

https://www.curriculumonline.ie/Senior-Cycle/LCA/Childcare-Community-Care/



Elective or Vocational Specialism?

Agriculture/Horticulture

Childcare/Community Care

Graphics and Construction Studies

Craft and Design

Engineering

Hair and Beauty

Hotel, Catering and Tourism

Office Administration and Customer Care

Technology Information and Communication Technology
Active Leisure Studies



Modules

Students must complete four modules

A Module represents approximately 30 hours of work. (3-4 class periods/week)

Each Module has a number of key assignments to be completed for assessment



Childcare/Community Care as an Elective

1- 4 modules can be selected and completed in any order.

Check with your co-ordinator about the number of modules you are expected to complete per session.

Each module successfully completed as an elective is worth 2 Credits.

No Task

No Final Exam for electives




Vocational Specialism

4 x Modules

1 x Task

1 x Final Exam (comprising two parts: practical and written)





MODULES

Four modules must be completed from the following:

Module 1. The Care of Babies and Young Children

Module 2. Child Development and Play

Module 3. Parenting and Care Provision

Module 4. People with Special Needs

Module 5. Older People

Any four modules can be selected and they can be completed in any order.





Assessment

Each module in the Childcare/Community Care Vocational Specialism is worth 1 Credit.

4 Modules x 1 Credit = 4 Credits

Key assignments

Task

1 Task is to be completed at the end of session 2 in Year 1, or in Session 3 in Year 2.

The task is worth 10 Credits.

Final Exam

This is completed at the end of Session 4 in Year 2.

The final exam is worth 12 credits.

The final exam comprises two parts: a written exam and a practical assignment brief.



QUESTIONS SO FAR?





Reminder- What is a key assignment?

Q. WHAT IS A KEY ASSIGNMENT?

A key assignment is a number of learning experiences that have been selected from the module as being of key importance. Key assignments plus 90% attendance are a minimum requirement to obtain credit for a module.

TIPS

Keep all work in individual folders until the end of each module.

Extract items relevant to key assignment and place in poly pockets/folders with cover page/checklist.

Both teacher & pupil signaturw



Module 1 The Care of young babies & young children

Units

Unit 1: Breast Feeding and Bottle Feeding

Unit 2: Meal Planning for Babies and children

Unit 3: Health

Unit 4: Hygiene

Unit 5: Safety and First Aid

Unit 6: Clothing and Equipment





Key Assignments – Module 1

Key assignment 1

I kept a logbook of the skills I learned for looking after a baby

Key assignment 2

I designed a safety checklist for a room at home and used it to assess /evaluate how safe the room was for a child

Key assignment 3

I used my IT skills or handwriting skills to design and make a healthy menu card for a child for one day that included a lunch box and snacks

Key assignment 4

I identified the main items, furniture, equipment and clothing needed for a baby and costed them locally.



Module 2 – Child Development & Play

units

Unit 1: Child Development

Unit 2: Equal Opportunities

Unit 3: Play

Unit 4: Toys

Unit 5: Organising Play Activities for Children

Unit 6: Making Toys, Games and Equipment for Children





Key Assignments – Module 2

Key Assignment 1

I designed a simple developmental milestone chart

Key Assignment 2

As part of a group I designed a simple booklet or chart showing a range of toys, games or activities (approx. 10) suitable for one of the following age groups: 0 - 1 or 1 - 21/2 or 21/2 - 4

Key Assignment 3

I organised an appropriate activity for a child: — I have either written out the plan or recorded it in some other way — I have carried out the activity — I have evaluated the activity and said what I was good at and what I would need to change if I was doing it again.

Key Assignment 4

I made a simple item for a child: — I have either drawn out a design or recorded it in some other way — I have made the item — I have evaluated the item and said what I did well and what I would need to change if I was making it again.



Module 3 – Parenting & Care provision

Units

Unit 1: Preparation for Parenthood

Unit 2: Pregnancy and Birth

Unit 3: Styles of Parenting

Unit 4: The Babysitter

Unit 5: The Babysitting Session

Unit 6: Education and Childcare Services in the Community





Key Assignments – Module 3

Key assignment 1

I prepared an information leaflet on 'Becoming a Parent'

Key assignment 2

As part of a group I carried out a survey to find out about antenatal care in my own local community

Key assignment 3

I designed a checklist that could be used by a babysitter at the beginning of a babysitting session to get important information from parents before they leave

Key assignment 4

I interviewed a person working in childcare and kept a record of the interview.



Module 4 – People with Special Needs

Units

Unit 1: Introduction to Special Needs

Unit 2: Attitudes

Unit 3: Inclusiveness & Independence

Unit 4: Communication

Unit 5: Local Voluntary Organisations/Support Groups

Unit 6: Local Education, Training, Employment & Care





Key Assignments - Module 4

Key assignment 1

I carried out research to find out more about one special need from eagroups; physical disability, sensory impairment, learning difficulty, emeasurement 2

I participated in a group discussion about my personal attitudes and femeeting people with special needs and I have kept a short record of see Key assignment 3

I designed a simple set of guidelines to help me overcome initial awkv meeting someone with special needs for the first time

Key assignment 4

I carried out some research to find out more about one of the following for people with special needs in the local area - voluntary organisation education/training/employment centre or - day care/residential care of the following special needs in the local area - voluntary organisation education/training/employment centre or - day care/residential care of the following special needs in the local area - voluntary organisation education/training/employment centre or - day care/residential care of the following special needs in the local area - voluntary organisation education/training/employment centre or - day care/residential care of the following special needs in the local area - voluntary organisation education/training/employment centre or - day care/residential care of the following special needs in the local area - voluntary organisation education/training/employment centre or - day care/residential care of the local area - voluntary organisation education/training/employment centre or - day care/residential care of the local area - voluntary organisation education education



Module 5 Older People

Units

Unit 1: Introduction to Older People

Unit 2: Attitudes and Perceptions

Unit 3: Well Being

Unit 4: Preparation for Getting Older

Unit 5: Local Voluntary Support Groups, Services and Entitlements

Unit 6: Caring for Older People





Key Assignments – Module 5

Key assignment 1

I observed the media for a period of one week and kept a diary of articles and references related to older people

Key assignment 2

I interviewed an older person that I know to find out about how life has changed since they were a child. I recorded the interview by either writing it down or taping it on an audio or video tape

Key assignment 3

I designed a leaflet for older people on one or more of the following topics Health Diet

Exercise Leisure

Key assignment 4

As part of a group I planned the content of a pre-retirement course



Breakout Room Activity



Activity – 5 groups (one group per module)
Each group reads and familiarises themselves with their module
Summarise very briefly what the module is about.
Identify any new keywords that students will need to learn
Report to the larger group



End of Session 2









SESSION 3 2pm-3.30pm

Subject area: Practical strategies for teaching, learning and assessment

Evaluations

Supporting Literacy: Word Banks

Developing a word bank - module can help to support a students basic skills

Introduce students to new terminology specific to the Childcare/Community Care

Provide a list of most commonly used words in a module

Clarify spelling



Word banks can be drawn up in advance by the tutor as a word bank booklet or as a wall poster

Give students blank templates that they can fill in themselves

Wordbank - Module One

Steriliser	Nutrient	Paediatric
Formula Milk	Infectious	Temperature
Weaning	Hazard	Balanced Diet

Methodology Active teaching and learning methods to engage learners

Group activities

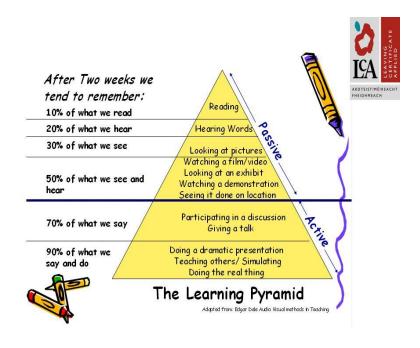
Guest speakers

Visits to childcare settings

Use of social Media Influencers

Digital Tools

Student Voice





Leaving Certificate Applied Ardteistiméireacht Fheidhmeach

		LC	A Modes o	of Assess	sment		
Satisfactory completion of modules + 90% attendance					62	31%	
 Evidence of completion of key assignments for each module 				credits			
One credit per c	ourse m	odule in	which there is	a final exa	m		
Two credits per course module in which there is NO final exam							
7 Student tasks @ 10 credits each				70	35%		
Vocational Preparation Vocation		al Education (x2)	General	General Education			
Contemporary Issue	ne Personal Reflection		Reflection	Practical	Practical Achievement		
Final examinations					68	34%	
English & Communication		itional	Languages (x2)	Social Education	Mathematical Applications	credits	
12 credits	12 cred	dits each	6 credits each	10 credits	10 credits		
Total						200	100%
						credits	



Student Task

A practical activity by which learning is applied to either:

The development of a product

The investigation of an issue

The provision of a service

The staging of an event

curriculum integration of as many courses as possible



Assessment Requirements

Evidence of task completion/10 hours work

Individual task report

Individual presentation of task at interview with external examiner

10 credits available



Individual Folder

- 1. Cover page with picture of chosen Task
- 2. Contents page
- 3. Aim(s)
- 4. Action Plan
- 5. Research
- 6. Carrying out the Task
- 7. Finding & Analysis
- 8. Self Evaluation (what went well & what didn't go well)
- 9. Evidence of cross curricular
- 10. Overall impression of task Creativity/typed?/ Depth of execution

3. Presentation at interview

 The interview will involve a discussion between the examiner and students of the work involved in the task. The duration of the discussion should be 5 minutes minimum, of the 20 minutes allocated to the assessment of each student's task.





TASK ASSESSMENT

Clear Aims	10					
Research & planning			20			
Execution of task		20				
Analysis of Findings		10				
Creativity / originality			10			
Self Evaluation		10				
Cross curricular	10					
Communication (written + oral)						



The Interview

Involves a discussion between the candidate and the examiner.

Lasts for around 5 - 10 minutes.

Students should display good knowledge and understanding of the task

Practice the interview

Make sure student sees finished report folder



Mentimeter Activity

Using the Mentimeter code or QR Code share ideas for Childcare Tasks



Final Childcare / Community Care Examination

Completed at the end of Session 4 in Year 2

Worth 12 credits

Comprises two parts: a written exam and a practical assignment brief

Copies of past examination papers and briefs can be found on https://www.examinations.ie/



Written Examination

Carries a weighting of 60% in the final examination of Childcare Community Care Examination Time allocation of 1 ½ hrs

Part 2: Written Examination (60% of total marks).

Duration: 1½ hours.

The paper will contain 5 sections representing the 5 course modules.

Each section will contain 2 questions. Candidates will be required to attempt 1 question from each of the 4 sections selected.



Practical Assignment

Part 1: Examination of Practical Work (40% of total marks).

Each candidate will present a completed coursework assignment and attend an interview with the examiner in order to discuss the assignment.

*Duration of interview: 10-15 minutes.

The assignment must comply with an assignment brief which will be issued by the State Examinations Commission at the beginning of Session 4.



Any Questions???





